








Elite Fence Products was established in 1986 and is family owned and operated. Elite manufactures aluminum fencing, gate and railing products utilizing only the highest quality materials available. The management and sales staff is comprised of individuals that are highly experienced in all aspects of the fence installation and manufacturing industry. Elite's goal is to offer a superior product with unsurpassed customer service and reliability. All aluminum fencing and gate systems carry a limited-

lifetime warranty, backed by a manufacturing company that is located in Harrison Twp., Michigan and bound to the standards the people of the United States expect and demand. These fencing systems offer a solution to your project needs by enhancing the appearance of your property while protecting it at the same time. Elite continues to design and engineer unique fencing, gate and railing products that are built to last.

#### Buy American, Be American™











EFF-20 w/Optional Circles



EFF-20





WWW.ELITEFENCE.COM

VISIT OUR WEBSITE FOR MORE IMAGES AND INFORMATION





# ACCENT YOUR LANDSCAPING





EFF-20





EFS-55 EFS-15 w/Optional Short Spears



ELITE
FENCE PRODUCTS, INC.

5

## POOL FENCES









EFF-20 w/1 5/8" Spacing







WWW.ELITEFENCE.COM

VISIT OUR WEBSITE FOR MORE IMAGES AND INFORMATION

PROUDLY MADE IN AMERICA EXTRUDED & ASSEMBLED







**AUTHORIZED STOCKING DISTRIBUTOR** 



# Custom & Estate Gates









EFS-10 Estate Gate w/Optional Tri's and Circles



EFS-10 Estate Gate w/Optional Gold Quads






WWW.ELITEFENCE.COM

VISIT OUR WEBSITE FOR MORE IMAGES AND INFORMATION

PROUDLY MADE IN AMERICA EXTRUDED & ASSEMBLED



### PROTECTION & PRIVACY









EFF-20 Estate Gate w/Optional Bracing

EFF-25 Curve Top Gate w/Optional Tri's

EFS-10 Estate Gate w/Custom SS, Circles & Quads

GATES CAN BE CUSTOMIZED TO MATCH ANY DÈCOR AND FIT ANY OPENING











EFS-55 EFF-20, No Picket Through Bottom

EFS-10 w/Optional Quads & Circles





WWW.ELITEFENCE.COM

VISIT OUR WEBSITE FOR MORE IMAGES AND INFORMATION

PROUDLY MADE IN AMERICA EXTRUDED & ASSEMBLED



# SECURITY FOR YOUR ASSETS







11









EFF-20 EFS-10





WWW.ELITEFENCE.COM

VISIT OUR WEBSITE FOR MORE IMAGES AND INFORMATION







Frame Only w/Barbed Wire Dual Track ZipTrack™



EFF-20 ZipTrack™



Frame Only w/Barbed Wire ZipTrack™

- Gates available to secure any opening
- Tubular diagonal bracing, so no truss RODS OR CABLES TO BREAK OR ADJUST
- -5-YEAR LIMITED WARRANTY



# CUSTOM ACCENTS & ACCESSORIES



Ball Cap



Quad Finial



Tri-Finial



Fleur-De-Lis





Circles



**Butterfly Scrolls** 





WWW.ELITEFENCE.COM

VISIT OUR WEBSITE FOR MORE IMAGES AND INFORMATION







A VARIETY OF FENCE INSTALLATION
AND MOUNTING OPTIONS ARE AVAILABLE.
CUSTOM COLORS ARE AVAILABLE
ON ALL FENCES, GATES AND ACCESSORIES.






	Residential	Avalanche Series™	Commercial	Industrial/Heavy Ind.
Post	2" x 2" x .060 Wall*	2" x 2" x .060 Wall*	2" x 2" x .060 Wall*	2-1/2" x 2-1/2" x .075 or .100 Wall
	2" x 2" x .080 Wall	2" x 2" x .080 Wall	2" x 2" x .080 Wall	3" x 3" x .125 Wall
	2" x 2" x .125 Wall	2" x 2" x .125 Wall	2" x 2" x .125 Wall	4" x 4" x .125 or .250 Wall
	2-1/2" x 2-1/2" x .075 or .100 Wall	2-1/2" x 2-1/2" x .075 or .100 Wall	2-1/2" x 2-1/2" x .075 or .100 Wall	6" x 6" x .125 or .250 Wall
Horizontal Rails	1-1/8" x 1"	1-1/8" x 1" for Residential 1-3/8" x 1-1/4" for Commercial	1-1/8" x 1-3/4"	1-5/8" x 1-5/8"
<b>Enclosed Bottom</b>	N/A	N/A	N/A	Heavy Industrial Only
Side Walls	.082	.082	.082	.100
Top Walls	.062	.062	.062	.070
Pickets	5/8" x 5/8" x .050 Wall or 5/8" x 1" x .050 Wall	5/8" x 5/8" x .050 Wall or 5/8" x 1" x .050 Wall For Residential 3/4" x 3/4" x .050 Wall or 3/4" x 1" x .062 Wall For Commercial	3/4" x 3/4" x .050 Wall or 3/4" x 1" x .062 Wall	1" x 1" x .062 Wall
Picket Spacing	3-13/16" or 1-5/8"	3-13/16" or 1-5/8" for Residential 3-3/4" or 1-1/2" for Commercial	3-3/4" or 1-1/2"	3-3/4" or 1-3/8"
	3" Picket Spacing Available in Most Grades and Styles, Please Call for Details.			
Heights	3, 3 1/2, 4, 4 1/2, 5, & 6 Feet	3, 3 1/2, 4, 4 1/2, 5, & 6 Feet	3, 3 1/2, 4, 4 1/2, 5, & 6 Feet	3, 3 1/2, 4, 5, 6, 7, 8 & 10 Feet
Panel Length	6'	6' for Residential 6' or 7' 6" for Commercial	6' or 7' 6"	6' 3" or 8'

Panels come fully assembled in above Heights & Lengths. Custom Heights available please call for details.

Screws: 410 Stainless Steel corrosion resistant. The heads are coated with zinc and yellow chromate, then painted to match the color of the fence. Colors Available: Black, Quaker Bronze, White, Walnut Brown, Beige, Sandstone & Hartford Green. Custom colors available upon request.

\*Not available in Walnut Brown, Beige, Sandstone or Hartford Green



Residential

**EFS-10** 



*Avalanche Series*™ No Exposed Screws (Patent Pending)





EFF-20



Commercial





Industrial



EFS-55



Heavy Industrial No Exposed Screws



#### Buy American, Be American



Manufactured by:

Elite Fence Products, Inc. 25551 Joy Blvd. Harrison Twp., MI 48045 Phone (586) 468-4448 Toll-Free 1-800-783-1331 Fax (586) 468-4884

www.elitefence.com



PROUDLY MADE IN AMERICA EXTRUDED & ASSEMBLED



Distributed by:

**EFS-50** 



We are environmentally responsible